Energy Saving

Device

Warewashing green&clean Hood Type dishwasher, single skin manual hood80r/h with **Energy Saving Device**

ITEM #	
MODEL #	
NAME #	
<u>SIS #</u>	
AIA #	



504296 (EHT8E)

Hood Type Dishwasher, with single skin manual hood, almospheric boiler, built-in rinse aid dispenser, ESD, 80r/

Short Form Specification

Item No.

304 Stainless steel construction to include single skin hood, external, front and side panels, wash tank, tank filter plus wash and rinse arms. Uses 2 liters of clean water per final rinse cycle. 84°C rinse temperature and pressure guaranteed by built in atmospheric boiler and built in rinse booster pump. Unit to feature "WASH SAFE CONTROL" led light. Green light will indicate that all items washed have been properly rinsed. Energy Saving Device recovers the heat inside the machine to heat-up the incoming water to the boiler. Washing performance is guaranteed by a powerful 0.8 kW wash pump and upper and lower stainless steel revolving washing spray arms. The unit shall include rinse aid dispenser pump and is equipped with flexible fill hoses. Convertible from straight to corner operation and delivered on height-adjustable feet.

Main Features

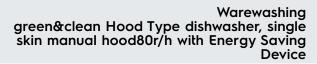
- NSF/ANSI 3 and DIN 10512 compliant.
- Maximum capacity per hour of 80 racks or 1.440 dishes (High productivity mode) easy to switch to 63 racks or 1.134 dishes (NSF/ANSI 3 mode) by pressing a button.
- 45/84/150 seconds cycles (High productivity) mode); 57/84/150 seconds cycles (NSF/ANSI 3 mode).
- Requires only 2 liters of water per washing cycle thus ensuring low energy, water, detergent and rinse aid consumption.
- Built-in atmospheric boiler sized to raise incoming water to a minimum of minimum 84 °C for sanitizing rinse. No external booster is required. Constant temperature of 84 °C throughout the rinsing cycle regardless of the network's water pressure.
- Unique temperature interlock guarantees required temperatures in both the wash and final rinse in case of emergency cold water feeding.
- Incorporated Soft Start feature to offer additional protection to more delicate items.
- Slanted wash arms to avoid detergent-filled wash water dropping on clean dishes after the rinsing phase, thus guaranteeing ideal washing results.
- Cycle may be interrupted at any time by lifting the
- Automatic self-cleaning cycle and self-draining vertical wash pump and boiler to avoid bacteria proliferation.
- State-of-the-art electronic controls with built-in programming, self-diagnostics for serviceability and automatic interior self-cleaning cycle.
- Built-in rinse aid dispenser with automatic initial and continuous cycle loading for perfect result while minimizing service and maintenance needs.
- Boiler power setting from control panel to facilitate technician's operation when reducing total installed power, thus avoiding the need of machine opening.
- Three phase electrical connection, convertible to single phase on-site.
- IP25 protection against water jets, solid objects and small animals (larger than 6 mm).
- Green light of "WASH SAFE CONTROL" confirms that items have been rinsed properly.

Construction

- Heavy duty Stainless steel construction. Internal cavity as well as exterior panels are in 304 series Stainless steel.
- Pressed tank in front position to facilitate cleaning.
- Single skin hood supported by 3 springs to ensure smooth movement and guarantee operator safety.
- Specially designed Stainless steel wash/rinse arms and nozzles provide superior cleaning action.
- Revolving interchangeable Stainless steel wash/ rinse arms above and below the rack, screw out for simple clean up.
- Pre-arranged for on-site HACCP implementation and Energy Management device.









• Element protection from dry fire and low water.



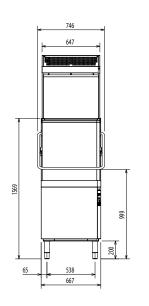
Included Accessories

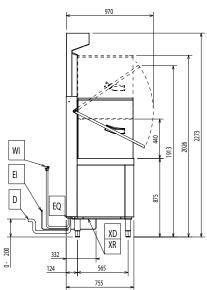
• 2 of Yellow cutlery container PNC 864242 • 1 of Basket for 18 dinner plates - yellow PNC 867002

Optional Accessories

Optional Accessories		
• Kit 8 plastic boxes for cutlery - yellow	PNC 780068	
 12It external manual water softener 	PNC 860412	
8lt external automatic water softener	PNC 860413	
20lt external manual water softener	PNC 860430	
 Connectivity kit for Double Skin Hood Type Dishwashers (ECAP) 	PNC 864007	
 Stainless steel inlet hose kit 	PNC 864016	
 Filter for partial demineralization 	PNC 864017	
 Kit to measure total and partial water hardness 	PNC 864050	
 Yellow cutlery container 	PNC 864242	
 CLEAR BLUE Filtering System kit for single skin hood type 	PNC 864329	
 Drain pump kit for single skin hood type 	PNC 864346	
 Filter for total demineralization 	PNC 864367	
 Detergent dispenser kit for hood type 	PNC 864369	
 Front control panel for single skin hood type dishwasher 	PNC 864374	
 Reverse osmosis filter for single tank Dishwasher with atmosphere boiler 	PNC 864388	
 Deliming device kit for Hood Type (drain pump included) 	PNC 864391	
Pressure reducer for single tank dishwasher	PNC 864461	
Kit of rack and support to wash fryer basket	PNC 864463	
Kit of 100mm feet for Hood Type Dishwasher	PNC 864464	
 Connecting kit for duet manual hood type dishwasher 	PNC 865264	
Extra heavy rack support for hood type dishwasher	PNC 865493	
• Kit 4 plastic boxes for cutlery - yellow	PNC 865574	
• Basket for 6 trays 530x370 mm - red	PNC 866743	
 Basket for 12 soup bowls - green 	PNC 867000	
 Basket for 18 dinner plates - yellow 	PNC 867002	
 Basket for 48 small cups or 24 cups - blue 	PNC 867007	
 Basket for bulk cutlery-capacity: 100 pieces - brown 	PNC 867009	
 Cover rack for small and light items (500x500 baskets) 	PNC 867016	
• Baskets for 25 tilted glasses (h 120 mm - diam 80 mm) - blue	PNC 867021	
• Basket for 16 vertical glasses (h 70 mm - diam 100 mm) - blue	PNC 867023	
Basket semi-professional 500x500x190mm	PNC 867024	
Baskets for 16 tilted glasses (h 220 mm - diam 100 mm) - blue	PNC 867040	







CWI1 = Cold Water inlet 1 (cleaning)

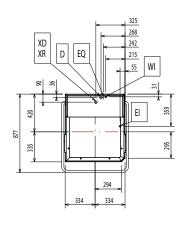
D = Drain

EI = Electrical inlet (power)

EO = Electrical Outlet
V = Vents

WI = Water inlet

XR = Rinse aid connection



Front **Electric**

Supply voltage:

504296 (EHT8E) 400 V/3N ph/50 Hz **Convertible to:** 230V 1N~; 230V 3~

Default Installed Power: 9.9 kW

Boiler Heating Elements

Power: 9 kW
Tank heating elements: 3 kW
Wash pump size: 0.8 kW

Water:

Side

Water supply temperature*: 10-20 °C

Drain line size: 20.5 mm

Inlet water supply pressure: 0.5-7 bar

Water consumption per

cycle (lt): 2
Boiler Capacity (lt): 12
Tank Capacity (lt): 24

Key Information:

N° of cycles:

Duration cycle:* 45/84/150 sec.

Duration cycle - NSF/ANSI

3 compliant: 57/84/150 sec.

Racks per hour:* 80

Racks per hour - NSF/ANSI

3 compliant: 63 Dishes per hour:* 1440

Dishes per hour - NSF/ANSI

3 compliant: 1134 **Wash temperature**: 55 °C

Wash temperature - NSF/

ANSI 3 compliant: 75 °C

Rinse temperature: 84 °C

External dimensions, Width: 746 mm

External dimensions, Height: 2273 mm

External dimensions, Depth: 755 mm

Net weight: 150 kg

Shipping weight: 119 kg
Shipping weight (ESD): 35 kg
Shipping volume: 1.26 m³
Shipping volume (ESD): 0.33 m³

Packaging size

(WxDxH): 930x790x1720 mm

Packaging size ESD

(WxDxH): 740x930x480 mm

Noise level: <68 dBA

* productivity guaranteed at any supply temperature allowed in the range above. To ensure full energy recovery, an extra 11 seconds is required.

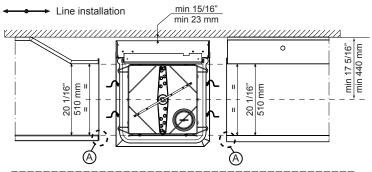
Air Emission:

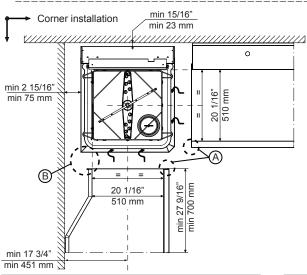
Top

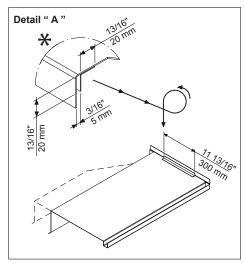
Air Flow:28 m³/hAir temperature:26 - 29 °CAir humidity:55%Latent heat:0.35 WSensible heat:1.49 W

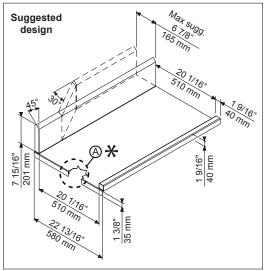


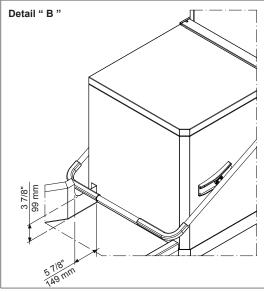
Recommended table connection











All tables must be connected to the dishwashing units according to local regulations and industry standards which may differ from the recommendations herein suggested. Electrolux Professional is not liable for any failure in complying with local design standards.

Doc Nr: 59566BF00





