

# **IM-30CPE**

# **Cuber, Self Contained**

Production Capacity (kg/24h) approx. (AT  $10^{\circ}$ C, WT  $10^{\circ}$ C): 34

Storage bin capacity (kg): 11.5



ICE TYPE: Large cubes, Standard



### Weight: 23 g

### **ACCESSORIES INCLUDED**

Scoop, installation kit, legs

## **OPTIONAL ACCESSORIES**

4HC-H water filtration, scoop holder kit, UV-C sanitization kit

## **CORRESPONDING WATER FILTERS**

4HC-H Single Water Filter, 4HC Replacement Cartridge

PRODUCT SERIES: IM CUBE ITEM NUMBER: M110 COUNTRY OF ORIGIN: UK

Hoshizaki IM-30CPE Cube model is a self-contained ice maker producing up to 34 kg of cube ice per 24 hours.

Ice cube dimensions and weight - disclaimer: The drawing is for illustration purposes only. Cube size and weight may differ due to local installation conditions.

- Ice making system with an automatic rinse cycle
- Each ice cycle is made with fresh water
- Closed Cell System helps produce compact, hard and geometrically perfect ice
- Closed water circuit for contamination protection
- Easy external access to control panel
- UV-C sanitization function is retrofittable by a qualified engineer
- System comes with a magnetic DC water pump for internal ice production with variable speed that has no direct coupling, which prevents any leakage
- Cleanable air filter
- Removable door gasket
- Easily removable water pan assembly

# WARRANTY PERIOD 3 Years on Parts & Labour -

based on country agreement

EXTERIOR
Stainless steel AISI 430, Galvanized steel
(Rear)

Refrigerant: R290 / Refrigerant (kg): 0.065 / CO2 equivalent (kg): 0.195

#### **OPERATING CONDITIONS**

Ambient Temp.:  $1-40\,^{\circ}$ C, Water Supply Temp.:  $5-35\,^{\circ}$ C, Water Supply Pressure: 0.07-0.8MPa (0.7-8bar), Voltage Range: Rated Voltage  $\pm 6\%$ 

CERTIFICATIONS



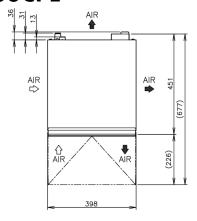


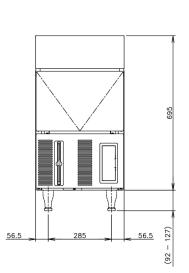


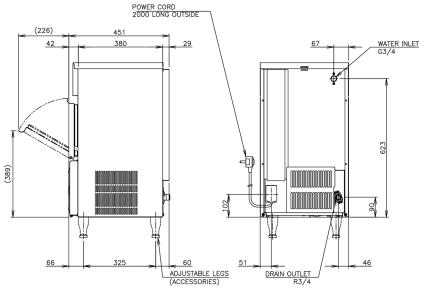




# **IM-30CPE**







## **TECHNICAL SPECIFICATIONS**

<b>,</b>	Production Capacity (kg/24h) approx. (AT 10°C, WT 10°C)	(kg/24h) approx.	(kg/24h) approx.	,	Electrical Circuit Breaker Protection (A)	Consumption (kW)	Water Consumption (m3/24h) approx. (AT 10°C WT 10°C)	32°C, WT 21°C)
Air Cooled	34	32	23	1/220 - 240V/50Hz	5	0.215	0.15	0.57

### SHIPPING SPECIFICATIONS

Dimensions W x D x H (mm), legs excluded	Dimensions of Legs (mm)	Net Weight (kg)	Dimensions, Packed, W x D x H (mm)	Gross Weight, Packed (kg)	Volume Packed (m3)	
398 x 451 x 695	For legs add 92-127mm	36	505 x 575 x 862	41	0.25	

Disclaimer: Every effort has been made to ensure that the information contained in this spec sheet is accurate at the time of publishing. Hoshizaki Europe BV assumes no responsibility or liability for typographical errors or omissions or for any misinterpretation of the information within the publication and reserves the right to change without notice.



Hoshizaki Belgium Hoshizaki Danmark Hoshizaki Deutschland Hoshizaki France Hoshizaki Iberia Hoshizaki Italia Hoshizaki Middle East info@hoshizaki.be
info@hoshizaki.dk
vertrieb@hoshizaki.de
info@hoshizaki.fr
info@hoshizaki.es
commerciale@hoshizaki.it
sales.ex@hoshizaki-europe.com

Hoshizaki Netherlands Hoshizaki Norge Hoshizaki Sverige Hoshizaki UK Export countries Other countries info@hoshizaki.nl
salg@hoshizaki.no
orderSE@hoshizaki.dk
uksales@hoshizaki.uk
sales.ex@hoshizaki.europe.com
sales.ex@hoshizaki.europe.com

www.hoshizaki-europe.com