RC200



137 kg (+73 kg cart) Storage bin

Other models in this range: RC 300 - RC 600

Technical Features

- Stainless steel exterior for both storage and frame.
- · Storage compartment is heavy duty.
- Frame can be pre-assembled or shipped as kit. In this case, castered cart is loaded within the ice storage compartment, for reduced freight and storage costs.
- Pre-cut top panel, to accommodate multiple Simag icemakers.
- Ice falls from ice machine into storage compartment, with Polyethylene interior, sanitary and easy to clean. It is allowed into the shuttle carts through a guillotine-style dosage system, first in - first out fashion, for assured ice freshness.
- No more ice transferring operations from your storage: ice is gravity-fed into the shuttle cart. And to distribute your ice at the usage point, ice shuttle cart(s) are equipped with easy to use and hygienically proven ice totes (accessory).
- Convenient multi position ice guillotine prevents ice spillage and assists during ice loading operations.
- To accelerate flow during ice extraction, ice paddle (and hanging bracket) are available standard.
- Storage compartment bin door is spring loaded for safe usage and tight seal. Made in durable rotocast plastic, is light yet durable, withstanding typical rough handling of busy working environments.
- Bin door frame is sturdy and ergonomic, accommodating the hinge mechanism of Simag state of the art bin door.
- Polyurethane Insulation assures long periods of ice storage,
- Sliding polyethylene inspection windows are handy for visual control and initial paddle operation.
- Load resistant, stainless steel adjustable legs, have flanged feet for stability and ease of height adjustment.
- Heavy-duty frame, hosts base with built-in drain for bin and cart. Drain connection is reversible.



Bin Capacity

kg 137 (+73 kg Ice Cart)

Warranty

years warranty on components

Technology and Certifications









Certified ISO 9001:2008 TOTAL QUALITY

MILANO OFFICE Sales Dept. Tel. +39 02 93900215 e-mail: sales@simag.it Service Dept. Tel +39 02 93960357 e-mail: service@simag.it

SIMAG FAR EAST Singapore Office Tel. ++65 6738 5393 e-mail: scotsman@scotsman.com.sg

www.simag.it



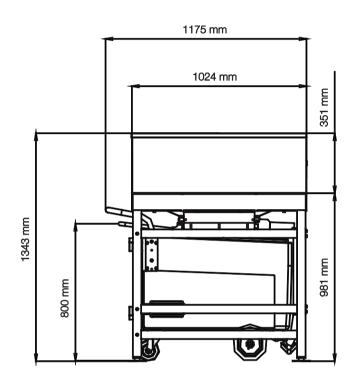
1343 mm

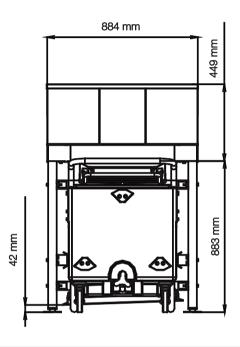
RC200



137 kg (+73 kg cart) Storage bin


Other models in this range: RC 300 - RC 600

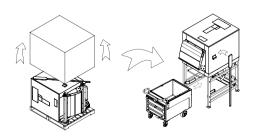




TESTO FINTO







Specifications and design are subject to change without notice

	Shipping size	Net Weight	Shipping Weight
	mm	kg	kg
RC 200	1130 x 1325 x 1495	120	162